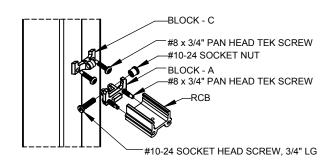
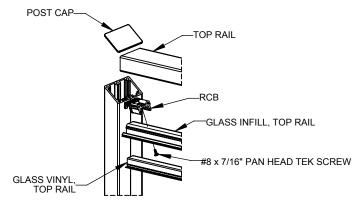


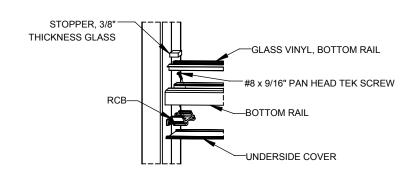
TYP. TOP RAIL HINGE JOINT, CONNECTION



TYP. BOTTOM RAIL HINGE JOINT, CONNECTION



TYP. TOP RAIL CONNECTION



6 TYP. BOTTOM RAIL CONNECTION

SCALE: 1:4

eGlass Element™

В

PROPRIETARY AND CONFIDENTIAL

THE INFORMATION CONTAINED IN THIS DRAWING IS THE SOLE PROPERTY OF EGLASS LLC.
ANY REPRODUCTION IN PART OR AS A WHOLE WITHOUT THE WRITTEN PERMISSION OF EGLASS LLC

1. DIMENSIONS SHOWN - INCHE	[1444] 2
I. DIMENSIONS SHOWIN - INCHI	-5 [IVIIVI].
MACHINED SURFACES TO BE	63uIN
MAX	

NOTES:

3. PART TO BE FREE OF BURRS AND SHARP EDGES. 4. ALL MATERIAL TO BE CLEAN, DEGREASED AND FREE

OF ALL IMPURITIES. 5. ANY CHANGE MUST BE AUTHORIZED BY AN EGLASS ENGINEER.

UNLESS OTHE	RWISE SPECIFIED		NAME	DATE	
	DIMENSIONS ARE IN INCHES	DRAWN	V.P.	12/11/18	
CHES [MM]. BE 63uIN	FRACTIONAL ± ANGULAR: MACH ±	ENG APPR.			1
S AND	TWO PLACE DECIMAL ± THREE PLACE DECIMAL ±	MFG APPR.			
3 AND		COMMENTS:			

MATERIAL

FINISH

PURCHASER HAS THE FULL RESPONSIBILITY TO COMPLY WITH LOCAL, NATIONAL AND INTERNATIONAL BUILDING CODES, PURCHASER SHALL COMPLY IN ALL RESPECTS WITH ALL APPLICABLE LEGAL REQUIREMENTS GOVERNING THE DUTIES, OBLICATIONS, AND BUSINESS PRACTICES OF THEIR LOCALITIES AND SHALL OF THE PURCHASER OF THE PU OBTAIN ANY PERMITS OR LICENSES NECESSARY FOR THEIR OPERATIONS. DO NOT SCALE DRAWING

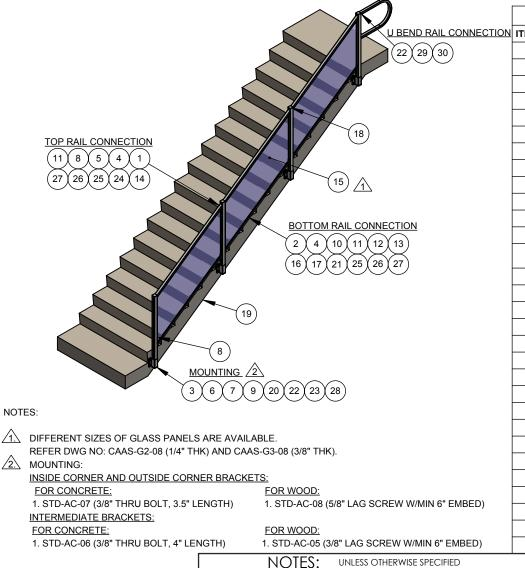
EGLASS ELEMENT, FASCIA MOUNT, STAIR GUARD, WITH **BRACKET, 42" RAILING SYSTEM**

DWG. NO. SIZE **CEGS-00-00** WEIGHT:

В

REV

SHEET 2 OF 3



L	BILL OF MATERIAL TABLE			
1	ITEM NO.	PART NUMBER	DESCRIPTION	QTY.
Γ	1	800S-TR-01	800 SERIES, TOP RAIL (2" x 1 1/2" x 1/8"), 20' LENGTH	AS REQD.
Γ	2	AAAA-BR-01	BOTTOM RAIL (1 3/8" x 1 1/2" x 1/8"), 20' LENGTH	AS REQD.
Γ	3	AAGA-IB-01	INTERMEDIATE FASCIA BRACKET, 6" HEIGHT	AS REQD.
Γ	4	AAAA-RC-01	RCB, 1.5" PRE-CUT	AS REQD.
Γ	5	AEAA-TI-01	EGLASS ELEMENT, INFILL, TOP RAIL, 20' LENGTH	AS REQD.
Γ	6	AAGA-SH-01	SHIM STACK, INTERMEDIATE BRACKET	AS REQD.
Γ	7	AAGA-NG-01	NEOPRENE GASKET, INTERMEDIATE BRACKET	AS REQD.
Γ	8	AAFA-SP-56	SQUARE POST, LONG BLANK, (2 3/8" x 2 3/8" x 1/8" x 56")	AS REQD.
	9	AAGA-BC-01	BOTTOM CAP, INTERMEDIATE FASCIA BRACKET	AS REQD.
I	10	AAAS-HJ-03	BLOCK - C	AS REQD.
I	11	AAAS-HJ-02	BLOCK - A	AS REQD.
Γ	12	AAAS-HJ-01	BLOCK - B	AS REQD.
	13	AAAA-BV-31	GLASS VINYL, BOTTOM RAIL, 3/8" THICK GLASS, 5' LENGTH	AS REQD.
L	14	AAAA-TV-31	GLASS VINYL, TOP RAIL, 3/8" THICK GLASS, 5' LENGTH	AS REQD.
	15	CAAS-G3-08	3/8" TEMPERED GLASS, STAIR GUARD RAILING	AS REQD.
L	16	AAAA-UC-01	BOTTOM RAIL, UNDERSIDE COVER, 20' LENGTH	AS REQD.
	17	AAAA-ST-31	STOPPER, 3/8" THICKNESS GLASS	AS REQD.
	18	AAAA-PC-01	POST CAP, 2 3/8" SQUARE POST	AS REQD.
I	19	STD-DK-03	STEPS - CONCRETE	AS REQD.
	20	STD-AC-06	3/8" THRU BOLT, 4" LG	AS REQD.
I	21	STD-SC-02	#8 x 9/16" PAN HEAD TEK SCREW	AS REQD.
	22	STD-SC-03	#10 x 3/4" PAN HEAD TEK SCREW	AS REQD.
	23	STD-SC-09	#12 x 1" FLAT HEAD TF SCREW	AS REQD.
I	24	STD-SC-11	#8 x 7/16" PAN HEAD TEK SCREW	AS REQD.
	25	STD-SC-12	#8 x 3/4" PAN HEAD TEK SCREW	AS REQD.
I	26	STD-SC-13	#10-24 SOCKET HEAD SCREW, 3/4" LG	AS REQD.
	27	STD-NT-03	#10-24 SOCKET NUT	AS REQD.
	28	STD-SW-00	3/8" SCREW COVER	AS REQD.
I	29	AAAS-LB-01	L-BRACKET	AS REQD.
	30	AAAS-UB-02	U-BEND RAIL, 2" TOP RAIL	AS REQD.
_				

BILL OF MATERIAL TABLE

eGlass Element™

PROPRIETARY AND CONFIDENTIAL

THE INFORMATION CONTAINED IN THIS DRAWING IS THE SOLE PROPERTY OF EGLASS LLC. ANY REPRODUCTION IN PART OR AS A WHOLE WITHOUT THE WRITTEN PERMISSION OF EGLASS LLC

1. DIMENSIONS SHOWN - INCHES [MM]. 2. MACHINED SURFACES TO BE 63UIN MAX.

3. PART TO BE FREE OF BURRS AND SHARP EDGES. 4. ALL MATERIAL TO BE CLEAN, DEGREASED AND FREE

OF ALL IMPURITIES. 5. ANY CHANGE MUST BE AUTHORIZED BY AN EGLASS ENGINEER.

DIMENSIONS ARE IN INC	HES
FRACTIONAL	±
ANGULAR: MACH	±
TWO PLACE DECIMAL	±
THREE PLACE DECIMAL	±
MATERIAL	

FINISH

PURCHASER HAS THE FULL RESPONSIBILITY TO COMPLY WITH LOCAL, NATIONAL AND INTERNATIONAL BUILDING CODES, PURCHASER SHALL COMPLY IN ALL RESPECTS WITH ALL APPLICABLE LEGAL REQUIREMENTS GOVERNING THE DUTIES, OBLIGATIONS, AND BUSINESS PRACTICES OF THEIR LOCALITIES AND SHALL OPTAIN LAND REPURITS OB LICENIES AND SHALL OPTAIN LAND REPURITS OB LICENIES AND SHALL OBTAIN ANY PERMITS OR LICENSES NECESSARY FOR THEIR OPERATIONS. DO NOT SCALE DRAWING

DRAWN

ENG APPR.

MFG APPR.

COMMENTS:

DATE

12/11/18

NAME

V.P.

EGLASS ELEMENT, FASCIA MOUNT, STAIR GUARD, WITH **BRACKET, 42" RAILING SYSTEM**

DWG. NO. SIZE **CEGS-00-00**

SCALE: 1:50 WEIGHT: SHEET 3 OF 3

REV

В