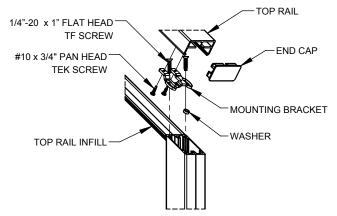
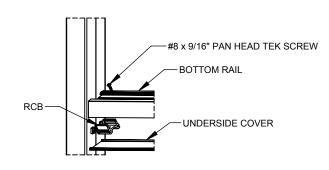


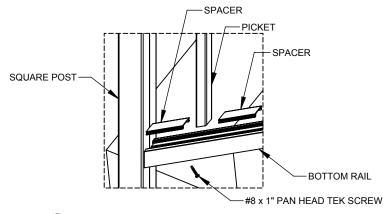
3 TYP. BOTTOM RAIL HINGE JOINT CONNECTION SCALE 1:4



5 TYP. TOP RAIL CONNECTION



(4) TYP. BOTTOM RAIL CONNECTION



(6) TYP. PICKET AND SPACER INSTALLATION

В

PROPRIETARY AND CONFIDENTIAL

THE INFORMATION CONTAINED IN THIS DRAWING IS THE SOLE PROPERTY OF EGLASS LLC.
ANY REPRODUCTION IN PART OR AS A WHOLE WITHOUT THE WRITTEN PERMISSION OF EGLASS LLC IS PROHIBITED.

1. DIMENSIONS SHOWN - INCHES [MM]. 2. MACHINED SURFACES TO BE 63UIN MAX.

NOTES:

3. PART TO BE FREE OF BURRS AND SHARP EDGES.
4. ALL MATERIAL TO BE CLEAN, DEGREASED AND FREE

OF ALL IMPURITIES.
5. ANY CHANGE MUST BE AUTHORIZED BY AN EGLASS ENGINEER.

UNLESS OTHERWISE SPECIFIED

NAME DATE

DIMENSIONS ARE IN INCHES
FRACTIONAL
ANGULAR: MACH ±
TWO PLACE DECIMAL ±
THREE PLACE DECIMAL ±

COMMENTS:

DO NOT SCALE DRAWING

MATERIAL

FINISH

CUMULINIS.

PURCHASER HAS THE FULL RESPONSIBILITY TO COMPLY WITH LOCAL, NATIONAL AND INTERNATIONAL BUILDING CODES, PURCHASER SHALL COMPLY IN ALL RESPECTS WITH ALL APPLICABLE LEGAL REQUIREMENTS GOVERNING THE DUTIES, OBLIGATIONS, AND BUSINESS PRACTICES OF THEIR LOCALITIES AND SHALL OBTAIN ANY PERMITS OR LICENSES NECESSARY FOR THEIR COPERATIONS.

[GLASS RAILING™

TITLE: EGLASS PICKET, FASCIA MOUNT, WITH BRACKET, STAIR GUARD, 42" RAILING SYSTEM

A CLGS-00-00

SCALE: 1:8 WEIGHT: SHI

REV 1

2

В

Α

4

