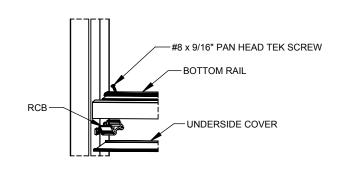
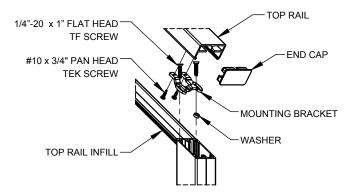


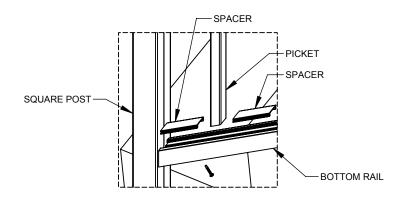
(3) TYP. BOTTOM RAIL HINGE JOINT CONNECTION



4 TYP. BOTTOM RAIL CONNECTION



TYP. TOP RAIL CONNECTION



6 TYP. PICKET AND SPACER INSTALLATION

eGlass Picket™

В

PROPRIETARY AND CONFIDENTIAL

THE INFORMATION CONTAINED IN THIS DRAWING IS THE SOLE PROPERTY OF EGLASS LLC.
ANY REPRODUCTION IN PART OR AS A WHOLE WITHOUT THE WRITTEN PERMISSION OF EGLASS LLC

1. DIMENSIONS SHOWN - INCHES [MM]. 2. MACHINED SURFACES TO BE 63uIN MAX.

NOTES:

3. PART TO BE FREE OF BURRS AND SHARP EDGES. 4. ALL MATERIAL TO BE CLEAN, DEGREASED AND FREE

OF ALL IMPURITIES. 5. ANY CHANGE MUST BE AUTHORIZED BY AN EGLASS ENGINEER.

UNLESS OTHERWISE SPECIFIED DATE NAME 08/07/18 DRAWN V.P. DIMENSIONS ARE IN INCHES **FRACTIONAL** ENG APPR. ANGULAR: MACH TWO PLACE DECIMAL ± MFG APPR. THREE PLACE DECIMAL ±

COMMENTS: MATERIAL

FINISH

PURCHASER HAS THE FULL RESPONSIBILITY TO COMPLY WITH LOCAL, NATIONAL AND INTERNATIONAL BUILDING CODES, PURCHASER SHALL COMPLY IN ALL RESPECTS WITH ALL APPLICABLE LEGAL REQUIREMENTS GOVERNING THE DUTIES, OBLIGATIONS, AND BUSINESS PRACTICES OF THEIR LOCALITIES AND SHALL NATIONAL PROPERTY OF THE PROPERTY OBTAIN ANY PERMITS OR LICENSES NECESSARY FOR THEIR OPERATIONS. DO NOT SCALE DRAWING

TITLE: EGLASS PICKET, FASCIA MOUNT, WITH BRACKET, STAIR GUARD. **36" RAILING SYSTEM**

DWG. NO. SIZE **RLGS-00-00** SCALE: 1:8 WEIGHT:

В

REV

SHEET 2 OF 3

