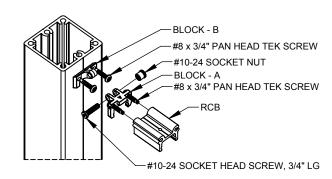
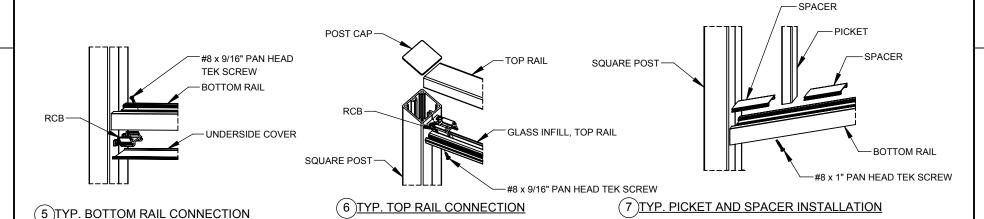


(3) TYP. BOTTOM RAIL HINGE JOINT CONNECTION



4 TYP. TOP RAIL HINGE JOINT CONNECTION



eGlass Picket™

В

PROPRIETARY AND CONFIDENTIAL

THE INFORMATION CONTAINED IN THIS DRAWING IS THE SOLE PROPERTY OF EGLASS LLC. ANY REPRODUCTION IN PART OR AS A WHOLE WITHOUT THE WRITTEN PERMISSION OF EGLASS LLC

1. DIMENSIONS SHOWN - INCHES [MM]. 2. MACHINED SURFACES TO BE 63uIN MAX.

NOTES:

3. PART TO BE FREE OF BURRS AND SHARP EDGES 4. ALL MATERIAL TO BE CLEAN, DEGREASED AND FREE OF ALL IMPURITIES.

5. ANY CHANGE MUST BE AUTHORIZED BY AN EGLASS ENGINEER.

UNLESS OTHERWISE SPECIFIED DATE NAME V.P. 12/06/18 DRAWN DIMENSIONS ARE IN INCHES **FRACTIONAL** ENG APPR. ANGULAR: MACH TWO PLACE DECIMAL ± MFG APPR. THREE PLACE DECIMAL ± COMMENTS: MATERIAL

DO NOT SCALE DRAWING

FINISH

PURCHASER HAS THE FULL RESPONSIBILITY TO COMPLY WITH LOCAL, NATIONAL AND INTERNATIONAL BUILDING CODES, PURCHASER SHALL COMPLY IN ALL RESPECTS WITH ALL APPLICABLE LEGAL REQUIREMENTS GOVERNING THE DUTIES, OBLIGATIONS, AND BUSINESS PRACTICES OF THEIR LOCALITIES AND SHALL NATIONAL PROPERTY OF THE PROPERTY OBTAIN ANY PERMITS OR LICENSES NECESSARY FOR THEIR OPERATIONS.

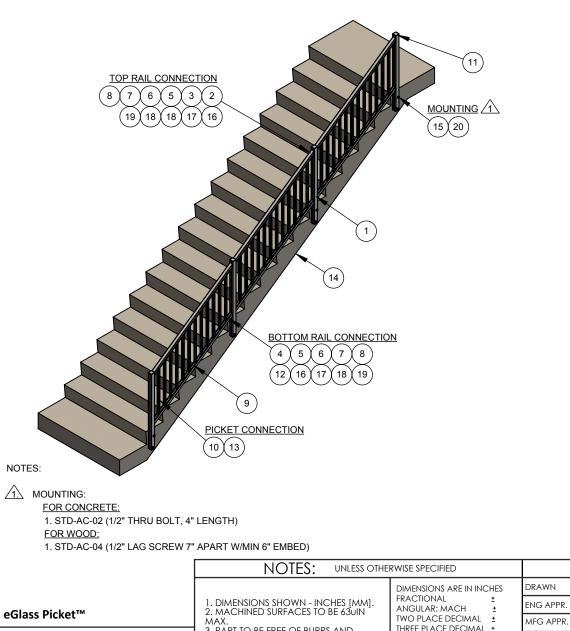
EGLASS PICKET, FASCIA MOUNT, NO BRACKET, STAIR **GUARD, 36" RAILING SYSTEM**

DWG. NO. SIZE RMFS-00-00

SCALE: 1:8 WEIGHT:

В

SHEET 2 OF 3



BILL OF MATERIAL TABLE				
ITEM NO.	PART NUMBE	R DESCRIPTION	QTY.	
1	AAFA-SP-56	SQUARE POST, LONG BLANK, (2 3/8" x 2 3/8" x 1/8" x 56")	AS REQD.	
2	800S-TR-01	800 SERIES, TOP RAIL (2" x 1 1/2" x 1/8"), 20' LENGTH	AS REQD.	
3	AMAS-TI-01	EGLASS PICKET, INFILL, TOP RAIL (2" x 1 1/2" x 1/8"), 20' LENGTH	AS REQD.	
4	APAS-BR-01	EGLASS PICKET, BOTTOM RAIL, 20' LENGTH	AS REQD.	
5	AAAS-HJ-03	BLOCK - C	AS REQD.	
6	AAAS-HJ-02	BLOCK - A	AS REQD.	
7	AAAA-RC-01	RCB, 1.5" PRE-CUT	AS REQD.	
8	AAAS-HJ-01	BLOCK - B	AS REQD.	
9	APAS-SR-01	EGLASS PICKET, SPACER	AS REQD.	
10	APAS-PK-01	PICKET (1" x 1"), 37.5" LENGTH	AS REQD.	
11	AAAA-PC-01	POST CAP, 2 3/8" SQUARE POST	AS REQD.	
12	APAS-UC-01	EGLASS PICKET, BOTTOM RAIL, UNDERSIDE COVER, 20' LENGTH	AS REQD.	
13	STD-SC-15	#8 x 1" PAN HEAD TEK SCREW	AS REQD.	
14	STD-DK-03	STEPS - CONCRETE	AS REQD.	
15	STD-AC-02	1/2" THRU BOLT, 4" LENGTH	AS REQD.	
16	STD-NT-03	#10-24 SOCKET NUT	AS REQD.	
17	STD-SC-02	#8 x 9/16" PAN HEAD TEK SCREW	AS REQD.	
18	STD-SC-12	#8 x 3/4" PAN HEAD TEK SCREW	AS REQD.	
19	STD-SC-13	#10-24 SOCKET HEAD SCREW, 3/4" LG	AS REQD.	
20	STD-SW-10	1/2" SCREW COVER	AS REQD.	
NAM	E DATE	اقاتا ۵۵۵		

PROPRIETARY AND CONFIDENTIAL

THE INFORMATION CONTAINED IN THIS DRAWING IS THE SOLE PROPERTY OF EGLASS LLC.
ANY REPRODUCTION IN PART OR AS A WHOLE WITHOUT THE WRITTEN PERMISSION OF EGLASS LLC

3. PART TO BE FREE OF BURRS AND SHARP EDGES. 4. ALL MATERIAL TO BE CLEAN, DEGREASED AND FREE

OF ALL IMPURITIES. 5. ANY CHANGE MUST BE AUTHORIZED BY AN EGLASS ENGINEER.

DIMENSIONS ARE IN INC FRACTIONAL ANGULAR: MACH TWO PLACE DECIMAL THREE PLACE DECIMAL	t ± ± ± ±
MATERIAL	

DO NOT SCALE DRAWING

COMMENTS: COMMENTS:
PURCHASER HAS THE FULL RESPONSIBILITY TO
COMPLY WITH LOCAL, NATIONAL AND
INTERNATIONAL BUILDING CODES, PURCHASER
SHALL COMPLY IN ALL RESPECTS WITH ALL
APPLICABLE LEGAL REQUIREMENTS GOVERNING
THE DUTIES, OBLIGATIONS, AND BUSINESS
PRACTICES OF THEIR LOCALITIES AND SHALL
OBTAIN ANY PERMITS OR LICENSES NECESSARY
FOR THEIR OPERATIONS.

V.P.

12/06/18

EGLASS PICKET, FASCIA MOUNT, NO BRACKET, STAIR **GUARD, 36" RAILING SYSTEM**

DWG. NO. SIZE **RMFS-00-00** WEIGHT:

SCALE: 1:50

SHEET 3 OF 3

В