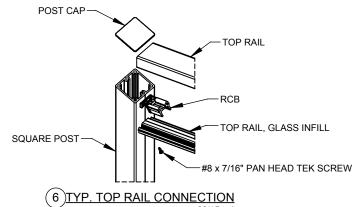


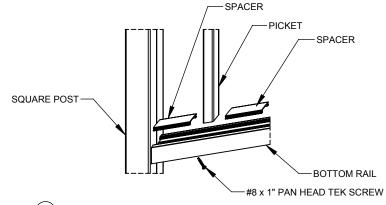
#8 x 9/16" PAN HEAD **TEK SCREW BOTTOM RAIL RCB** UNDERSIDE COVER

(3) TYP. BOTTOM RAIL HINGE JOINT CONNECTION

4 TYP. TOP RAIL HINGE JOINT CONNECTION

5 TYP. BOTTOM RAIL CONNECTION





7 TYP. PICKET AND SPACER INSTALLATION

eGlass Picket™

В

PROPRIETARY AND CONFIDENTIAL

THE INFORMATION CONTAINED IN THIS DRAWING IS THE SOLE PROPERTY OF EGLASS LLC.
ANY REPRODUCTION IN PART OR AS A WHOLE WITHOUT THE WRITTEN PERMISSION OF EGLASS LLC

1. DIMENSIONS SHOWN - INCHES [MM]. 2. MACHINED SURFACES TO BE 63uIN MAX.

NOTES:

3. PART TO BE FREE OF BURRS AND SHARP EDGES. 4. ALL MATERIAL TO BE CLEAN, DEGREASED AND FREE

OF ALL IMPURITIES. 5. ANY CHANGE MUST BE AUTHORIZED BY AN EGLASS ENGINEER.

UNLESS OTHE	RWISE SPECIFIED		NAME	DATE
CHES [MM]. BE 63uIN S AND	DIMENSIONS / IKE II VINCINES	DRAWN	V.P.	12/06/18
	FRACTIONAL ± ANGULAR: MACH ±	ENG APPR.		
	TWO PLACE DECIMAL ± THREE PLACE DECIMAL ±	MFG APPR.		
	MATERIAL	COMMENTS:		

FINISH

PURCHASER HAS THE FULL RESPONSIBILITY TO COMPLY WITH LOCAL, NATIONAL AND INTERNATIONAL BUILDING CODES, PURCHASER SHALL COMPLY IN ALL RESPECTS WITH ALL APPLICABLE LEGAL REQUIREMENTS GOVERNING THE DUTIES, OBLIGATIONS, AND BUSINESS PRACTICES OF THEIR LOCALITIES AND SHALL NO S OBTAIN ANY PERMITS OR LICENSES NECESSARY FOR THEIR OPERATIONS. DO NOT SCALE DRAWING

TITLE: EGLASS PICKET, FASCIA MOUNT, WITH BRACKET, STAIR GUARD, **36" RAILING SYSTEM**

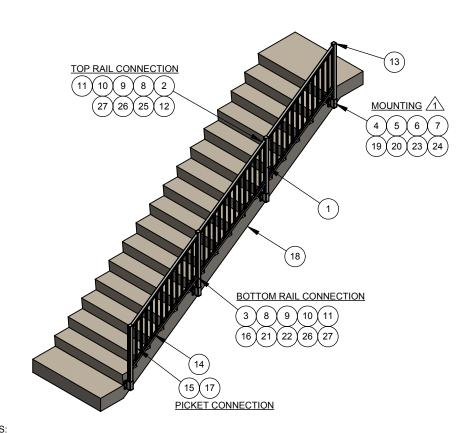
SIZE DWG. NO. RMGS-00-00 WEIGHT:

SCALE: 1:4

REV

SHEET 2 OF 3

В



NOTES:

1. MOUNTING:

INSIDE CORNER AND OUTSIDE CORNER BRACKETS:

FOR CONCRETE:

1. STD-AC-07 (1/2" THRU BOLT, 3" LENGTH)

INTERMEDIATE BRACKETS:

FOR CONCRETE:

1. STD-AC-06 (3/8" THRU BOLT, 4" LENGTH)

FOR WOOD:

1. STD-AC-08 (5/8" LAG SCREW W/MIN 6" EMBED)

FOR WOOD:

1. STD-AC-05 (3/8" LAG SCREW W/MIN 6" EMBED)

ITEM NO.	PART NUMBER	DESCRIPTION	QTY.
1	AAFA-SP-56	SQUARE POST, LONG BLANK, (2 3/8" x 2 3/8" x 1/8" x 56")	AS REQD.
2	800S-TR-01	800 SERIES, TOP RAIL (2" x 1 1/2" x 1/8"), 20' LENGTH	AS REQD.
3	APAS-BR-01	EGLASS PICKET, BOTTOM RAIL, 20' LENGTH	AS REQD.
4	AAGA-IB-01	INTERMEDIATE FASCIA BRACKET, 6" HEIGHT	AS REQD.
5	AAGA-NG-01	NEOPRENE GASKET, INTERMEDIATE BRACKET	AS REQD.
6	AAGA-SH-01	SHIM STACK, INTERMEDIATE BRACKET	AS REQD.
7	AAGA-BC-01	BOTTOM CAP, INTERMEDIATE FASCIA BRACKET	AS REQD.
8	AAAS-HJ-01	BLOCK - B	AS REQD.
9	AAAS-HJ-02	BLOCK - A	AS REQD.
10	AAAA-RC-01	RCB, 1.5" PRE-CUT	AS REQD.
11	AAAS-HJ-03	BLOCK - C	AS REQD.
12	AMAS-TI-01	EGLASS PICKET, INFILL, TOP RAIL (2" x 1 1/2" x 1/8"), 20' LENGTH	AS REQD.
13	AAAA-PC-01	POST CAP, 2 3/8" SQUARE POST	AS REQD.
14	APAS-SR-01	EGLASS PICKET, SPACER	AS REQD.
15	APAS-PK-01	PICKET (1" x 1"), 37.5" LENGTH	AS REQD.
16	APAS-UC-01	EGLASS PICKET, BOTTOM RAIL, UNDERSIDE COVER, 20' LENGTH	AS REQD.
17	STD-SC-15	#8 x 1" PAN HEAD TEK SCREW	AS REQD.
18	STD-DK-03	STEPS - CONCRETE	AS REQD.
19	STD-AC-01	3/8" THRU BOLT, 4" LG	AS REQD.
20	STD-SW-00	3/8" SCREW COVER	AS REQD.
21	STD-NT-03	#10-24 SOCKET NUT	AS REQD.
22	STD-SC-02	#8 x 9/16" PAN HEAD TEK SCREW	AS REQD.
23	STD-SC-03	#10 x 3/4" PAN HEAD TEK SCREW	AS REQD.
24	STD-SC-09	#12 x 1" FLAT HEAD TF SCREW	AS REQD.
25	STD-SC-11	#8 x 7/16" PAN HEAD TEK SCREW	AS REQD.
26	STD-SC-12	#8 x 3/4" PAN HEAD TEK SCREW	AS REQD.
27	STD-SC-13	#10-24 SOCKET HEAD SCREW, 3/4" LG	AS REQD.
NAM	E DATE		

BILL OF MATERIAL TABLE

eGlass Picket™

PROPRIETARY AND CONFIDENTIAL

THE INFORMATION CONTAINED IN THIS DRAWING IS THE SOLE PROPERTY OF EGLASS LLC. ANY REPRODUCTION IN PART OR AS A WHOLE WITHOUT THE WRITTEN PERMISSION OF EGLASS LLC

1 DIVIENCIONIC CHOMAL INCLIEC DAM
 DIMENSIONS SHOWN - INCHES [MM].
2. MACHINED SURFACES TO BE 63 UIN
MAX.

NOTES:

3. PART TO BE FREE OF BURRS AND SHARP EDGES. 4. ALL MATERIAL TO BE CLEAN, DEGREASED AND FREE

OF ALL IMPURITIES. 5. ANY CHANGE MUST BE AUTHORIZED BY AN EGLASS ENGINEER.

UNLESS OTHE	RWISE SPECIFIED		NAME
CHES [MM]. BE 63UIN	DIMENSIONS ARE IN INCHES	DRAWN	V.P.
	FRACTIONAL ± ANGULAR: MACH ±	ENG APPR.	
S AND	TWO PLACE DECIMAL ± THREE PLACE DECIMAL ±	MFG APPR.	
JAND		COMMENTS: PURCHASER HAS THE FULL RESPONSII COMPLY WITH LOCAL, NATIONAL AI INTERNATIONAL BUILDING CODES, P SHALL COMPLY IN ALL RESPECTS WIT	
N,	MATERIAL		
	HZIMISH		

DO NOT SCALE DRAWING

SIBILITY TO AND PURCHASER SHALL COMPLY IN ALL RESPECTS WITH ALL APPLICABLE LEGAL REQUIREMENTS GOVERNING THE DUTIES, OBLICATIONS, AND BUSINESS PRACTICES OF THEIR LOCALITIES AND SHALL OBTAIN ANY PERMITS OR LICENSES NECESSARY FOR THEIR OPERATIONS.

12/06/18



TITLE: EGLASS PICKET, FASCIA MOUNT, WITH BRACKET, STAIR GUARD, **36" RAILING SYSTEM**

DWG. NO. SIZE **RMGS-00-00** WEIGHT:

SCALE: 1:60

REV SHEET 3 OF 3

В